ATTENUATOR TEMPERATURE VARIABLE




DATA SHEET PART SERIES: K2TVAXXNXX3

SHEET 1 OF 3 Dwg 1015045 EN 16-0184 Revision C

FEATURES

APPLICATIONS

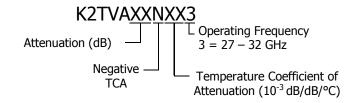
Temperature Variable Power Amplifiers
Compact Package Instrumentation
Wideband Performance Mobile Networks
Passive Gain Compensation Point-to-Point Radios
Rugged Construction Satellite Communications
MIL-PRF-55342 Military Radios
Wirebond Based Mounting Up/Down Converters



GENERAL DESCRIPTION

EMC Technology is the leading authority in temperature variable attenuators. Thermopad[®] temperature variable attenuators have been a highly reliable passive solution for over temperature gain compensation for more than 20 years. All Thermopad[®] products can be qualified for high-reliability and space applications.

ORDERING INFORMATION Part Identifier:



SPECIFICATIONS

1.0 ELECTRICAL

Nominal Impedance: 50 ohms Frequency Range: 27 – 32 GHz

Attenuation Values Available: 3-6 dB in one dB increments Attenuation Accuracy: ± 0.5 dB Typical, ± 1.0 dB Max VSWR: 1.25:1 Typical; 1.40:1 Max

Input Power 200 Milliwatts
Temperature Coefficient of Attenuation: -0.005 and -0.007

Temperature Coefficient Tolerance: ±0.001 dB/dB/℃ Typical, ±0.002 dB/dB/℃ Max

2.0 ENVIRONMENTAL

Operating Temperature: -55°C to +150°C Non-operating Temperature: -65°C to +150°C

3.0 MARKING

Unit Marking: Dot Marking See Table

ATTENUATOR TEMPERATURE VARIABLE



DATA SHEET PART SERIES: K2TVAXXNXX3

SHEET 2 OF 3 Dwg 1015045 EN 16-0184 Revision C

4.0 QUALITY ASSURANCE

Sample Inspect Per ANSI/ASQC Z1.4 General Inspection, Level II, AQL=1.0. Visual and Mechanical Examination for Conformance to Outline Drawing Requirements Sample Inspection (Destructive Testing).

Select three (3) units from lot and measure @ 1 GHz every 20° C over the temperature range of -55 °C to +125 °C; Calculate using linear regression, the slope of the curve.

Calculate TCA using the following formula:

$$TCA = \frac{Slope}{Attenuation @ 25^{\circ}C}$$

Inspection in accordance with 824W107

Test Data Requirements:

No Data Required for Customer Data Retention – 24 Months

5.0 PACKAGING

Standard: Standard Waffle

6.0 MECHANICAL

Substrate Material: Alumina

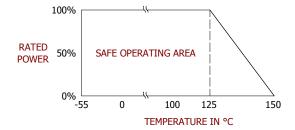
Terminal Material: Thick Film Bondable Gold

Ground Plane: Solderable Gold

Resistive Element: Thick Film

Workmanship: PER MIL-PRF-55342

Metric Dimensions: Provided for reference only



ATTENUATOR TEMPERATURE VARIABLE

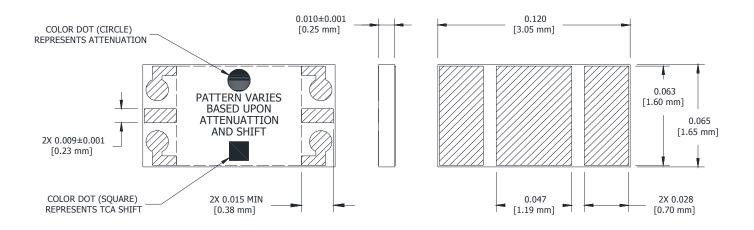


DATA SHEET

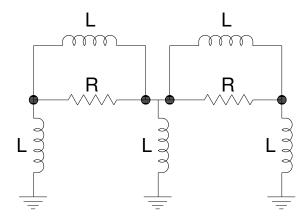
PART SERIES: K2TVAXXNXX3

Dwg 1015045

EN 16-0184 Revision C



COLOR DOT CODE TABLE		
COLOR	ATTENUATION (dB)	TCA (dB/dB/°C)
BLACK	NA	NA
BROWN	NA	NA
RED	NA	NA
ORANGE	3	NA
YELLOW	4	NA
GREEN	5	-0.005
BLUE	6	NA
VIOLET	NA	-0.007
GRAY	NA	NA
WHITE	NA	NA



Unless Otherwise Specified: TOLERANCE: $X.XX = \pm 0.01$ $X.XXX = \pm 0.005$